

DENSELIGHT 6 Changi North St. 2, S498831 SINGAPORE Tel: (65) 64157989 Fax: (65) 64157988 www.denselight.com

SPECIFICATION

Ultra-Narrow Linewidth Laser

DL-BF9C-CLS101B-FP-S1550-LW200

Product Code: DL-BF9C-CLS101B-FP-S1550-LW200 Rev. A

Internal Part #: FBI0024-01-000 Page 1 of 6



A. PRODUCT DESCRIPTION

The DenseLight DL-BF9C-CLS101B-FP-S1550-LW200 is a narrow linewidth laser designed for applications in optical metrology & instrumentation and optical gas & chemical sensing, requiring narrow spectral linewidth, excellent SMSR, power stability, and a very highly wavelength stable laser output. The DL-BF9C-CLS101B-FP-S1550-LW200 is complete with a DenseLight 14-pin BTF package laser, integrated laser driver & temperature controller.

For responsive prototyping enquiries please email: info@denselight.com

B. FEATURES

- Output power > 10mW
- Center Wavelength 1550 nm +/-2 nm
- Wavelength stability better than +/-1pm
- Typical linewidth of <200kHz
- SMSR >45dB
- PER >15dB
- Built-in current driver and temperature controller
- Single +5V power supply with power adapter included
- RoHS compliance, Telcordia GR-468-CORE
- Integrated optical isolator
- Optical output: PMF-Panda FC/APC receptacle, 1550mn PM Patch Cord
- Dimension: L120 x W93 x H36.5 mm

C. APPLICATIONS

- OTDR (Optical Time Domain Reflectometry)
- B-OTDR (Brillouin Optical Time Domain Reflectometry)
- Optical measuring instrumentation
- Optical gas and chemical sensor
- LIDAR



D. PHYSICAL DIMENSIONS AND MECHANICAL SPECIFICATION

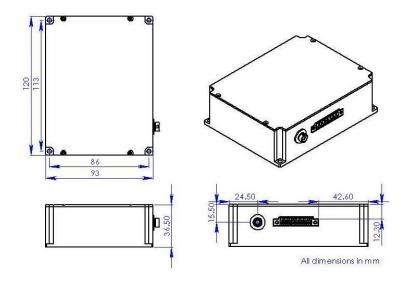
Dimension: L120 x W93 x H36.5 mm

Enclosure: Metal Case

Optical output: PMF FC/ APC receptacle

Cooling: Air-cooled. Passively cooled with heat sink at the base

Electronic interface: 8-pin terminal block with flange



E. PIN ASSIGNMENT AND FUNCTION



8-pin terminal block (Pin 1 near to FC/APC receptacle)

Pin No.	Symbol	Power/Control /Monitor	Analog /Digital	Input /Output	Description	
1	P_{GND}	P			Power Supply Ground	
2	V_S	P			+5V d.c.	
3	N/C					
4	N/C					
5	N/C					
6	T _{MON}	M	A	О	To monitor the temperature of PCB	
7	N/C					
8	A_{GND}				Signal Ground for Control and Monitor Signals	

Product Code: DL-BF9C-CLS101B-FP-S1550-LW200 Internal Part #: FBI0024-01-000 Rev. A Page 3 of 6



F. ABSOLUTE MAXIMUM RATINGS

Operation beyond the absolute maximum ratings can cause degradation in device performance, permanent damage to the device, and will annul the device warranty.

Parameter	Symbol	Condition	Min	Max	Unit
Operating temperature (chassis)	T_{op}	I_{op}	0	50	°C
Operating Relative Humidity	RH	I _{op}		85	%
Storage temperature	T_{stg}	Unbiased	-40	85	°C
Input current	I_s			6	A
Input Power Supply	Vs			6	V

G. ELECTRICAL SPECIFICATIONS¹

Parameter	Symbol	Condition	Min	Тур	Max	Unit
Input Power Supply	V_{S}	T_{op} =0 to 50 °C	4.75	5	5.5	V
Input Current	Is	T _{op} =0 to 50 °C			2.5	A
Total Power consumption	Ps	T _{op} =0 to 50 °C			12.5	W
Internal PCB Temperature Monitor	T _{MON1}	Analog voltage: $T_{MON} = 395 \text{mV} + (6.2 \text{mV}/^{\circ}\text{C x T}),$ $T = \text{PCB}$ temperature in $^{\circ}\text{C}$			mV	
Voltage	V _{OUT}	$R_X = infinite$	0		2.5	V
Output Impedance	R _{OUT}			150		Ω
Source Current	$ I_{OUT} $	$V_{\rm OUT} = 2.5 V$			4	mA

H. OPTICAL SPECIFICATIONS¹

Parameter	Symbol	Min	Тур	Max	Unit
Power in PMF	Po	10	-	-	mW
Peak wavelength	λ	1548	1550	1552	nm
Linewidth	Δλ	-	-	200	kHz
Side Mode Suppression Ratio	SMSR	45	-	-	dB
Polarization Extinction Ratio	PER	15	-	-	dB
Power stability ² 1 hour	P _{Stb}	-	-	± 0.03	dB
8 hours		-	-	±0.05	dB
Wavelength stability ²	$\lambda_{stability}$	-	-	± 1	pm

- 1) Unless otherwise specified. Tests are performed at $T_{op} = 25^{\circ}C$
- 2) After one hour of warm-up

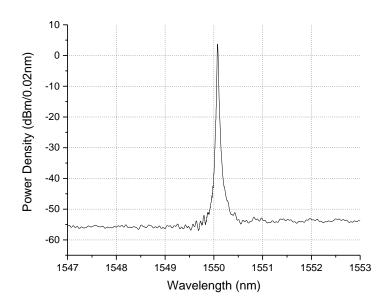
Product Code: DL-BF9C-CLS101B-FP-S1550-LW200 Internal Part #: FBI0024-01-000 Rev. A Page 4 of 6



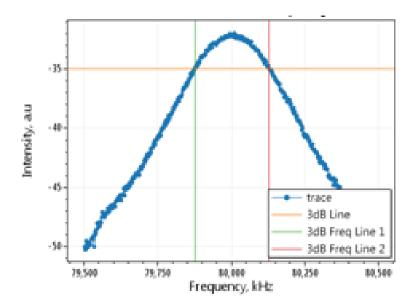
I. TYPICAL PERFORMANCE CHARACTERISTICS

1. Optical Spectrum Plots

OSA Resolution: 0.02nm



2. Linewidth





J. DISCLAIMER FOR CUSTOMER SPECIFIC APPLICATIONS

Denselight product is not intended for use other than stated on the application note or as defined in the product specification. The performance of the product should always be tested in the actual application conditions. As our products are used in conditions beyond our control, we cannot assume any liability for damage caused through their use. Users of DenseLight products are solely responsible to thoroughly test and qualify their system and / or application for their intended application and have determined such at their sole discretion. DenseLight cannot assume any liability for the use of our products in conjunctions with other. Customer assumes the sole risk and liability of the product performance other than specified by the product specific data sheet or application notes without DenseLight's specific written consent.

K. SAFETY INFORMATION

The DL-BF9C-CLS101B-FP-S1550-LW200 is classified as Class 3R products per IEC 60825-1 laser safety requirements. All electronic assemblies meet IPC-A-610F Class 2 requirements.

Product Code: DL-BF9C-CLS101B-FP-S1550-LW200 Internal Part #: FBI0024-01-000 Rev. A Page 6 of 6