

DENSELIGHT 6 Changi North St. 2, S498831 SINGAPORE sales@denselight.com www.denselight.com

# **SPECIFICATION**

# 1310 nm High Power Superluminescent LED

DL-CS3452A

Product Code: DL-CS3452A Rev. E



### A. PRODUCT DESCRIPTION

The DenseLight DL-CS3452A series is a broadband SLED that operates in a true inherent superluminescent mode. This superluminescent property generates broader band at higher drive currents in contrast to other conventional SLEDs which are ASE-based, where high drive tends to give narrower band. Its low coherence reduces Rayleigh backscattering noise. Coupled with high power and large spectral width, it offsets photoreceiver noise and improves spatial resolution (in OCT) and measurand sensitivity (in sensors). The SLED is available in 14-pin BTF package. It is compliance with the requirements of Bellcore Document GR-468-CORE.

Enabled by spread spectra bandgap engineering technology, future generations of DenseLight SLEDs promise higher chip powers (up to 50mW possible), and broader spectral bands (beyond 120nm). Higher levels of integration may feature integrated SLEDs with phase modulators, optical couplers and photodetectors into a complete optical sensor chipset.

For responsive prototyping enquiries please email: sales@denselight.com

#### **B. FEATURES**

- Ex-fiber output power of >40mW
- 3dB bandwidth of 32nm
- Typical spectral modulation<0.5dB
- 14-pin BTF package
- Single mode fiber

#### C. APPLICATIONS

- Fiber Optic Gyroscope
- Optical Test Instrument
- Fiber Optic Sensors
- Fiber Optic Communications
- Optical Coherence Tomography
- Biomedical Imaging Device
- Clinical Healing Equipment



## D. ABSOLUTE MAXIMUM RATINGS

Parameter	Symbol	Condition	Min	Max	Unit
Reverse voltage	V <sub>R</sub>	-	-	2	V
Forward current	$I_{\mathrm{F}}$	-	-	600	mA
Forward voltage	V <sub>F</sub>	I <sub>op</sub>	-	3	V
Case temperature	T <sub>c</sub>	$I_{op}$	-40	65	°C
SLED temperature <sup>1</sup>	T <sub>SLED</sub>	I <sub>op</sub>	0	70	°C
Thermoelectric cooler voltage	V <sub>TEC</sub>	-	-	3.56	V
Thermoelectric cooler current	I <sub>TEC</sub>	-	-	2.6	A
Storage temperature	$T_{stg}$	Unbiased	-40	85	°C
Storage humidity	-	-	5	85	%RH
Electro static discharge (ESD)	V <sub>ESD</sub>	Human body model	-	500	V
Lead soldering temperature	Stemp	-	-	260	°C
Lead soldering time	Stime	-	-	10	sec

# E. SPECIFICATIONS (T<sub>SLED</sub> = 25 °C)

Parameter	Symbol	Condition	Min	Тур	Max	Unit
Operating current	Iop	-	-	ı	550	mA
Forward voltage	$V_{\rm F}$	I <sub>op</sub>	-	-	2.5	V
Power in SMF	Po	I <sub>op</sub>	40	45	-	mW
Central wavelength	λ	I <sub>op</sub>	1290	1310	1330	nm
Bandwidth	B <sub>FWHM</sub>	I <sub>op</sub>	25	1	-	nm
Spectrum modulation	R	Po	-	-	0.5	dB
Thermistor resistance	R <sub>therm</sub>	T = 25 °C	9.5	10	10.5	kΩ
Thermoelectric cooler voltage	V <sub>TEC</sub>	Iop	-	-	2.9	V
Thermoelectric cooler current	I <sub>TEC</sub>	I <sub>op</sub>	-	-	1.6	A

 $<sup>1\</sup> T_{SLED}$  is monitored by internal thermistor with external pin out.

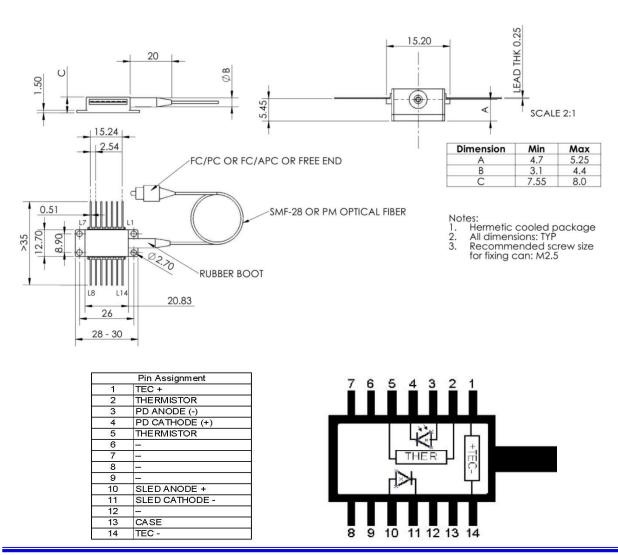
Product Code: DL-CS3452A Rev. E



## F. PACKAGE

### BTF package

Part	Description	
Package type	BTF	
Fiber:	SMF-28	
MFD	9μm	
Cladding diameter	125μm	
Coating diameter	245μm	
Jacket	900μm loose tube	
Fiber pigtail length	1m	
Fiber bending radius	>40mm	
Connector	FC/APC	
Dimensions	See figure	



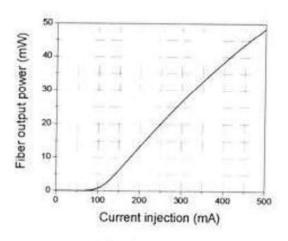
Product Code: DL-CS3452A Rev. E

Internal Part #: SLM0027-00-000 Page 4 of 6 QS-PTM-02013-FRM04 Rev. A

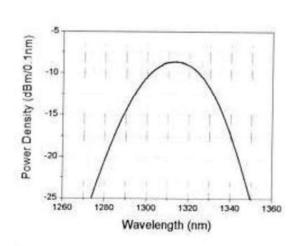


## G. TYPICAL PERFORMANCE CHARACTERISTICS

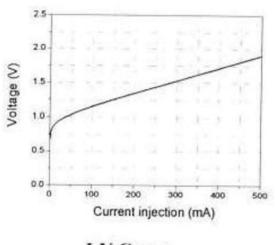
Operating condition: T<sub>SLED</sub>= 25 °C



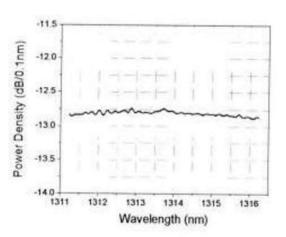
P-I Curve



Spontaneous Emission Spectrum



I-V Curve



Spectrum Modulation



### H. DISCLAIMER FOR CUSTOMER SPECIFIC APPLICATIONS

Denselight product is not intended for use other than stated on the application note or as defined in the product specification. The performance of the product should always be tested in the actual application conditions. As our products are used in conditions beyond our control, we cannot assume any liability for damage caused through their use. Users of DenseLight products are solely responsible to thoroughly test and qualify their system and / or application for their intended application and have determined such at their sole discretion. DenseLight cannot assume any liability for the use of our products in conjunctions with other. Customer assumes the sole risk and liability of the product performance other than specified by the product specific data sheet or application notes without DenseLight's specific written consent.

Product Code: DL-CS3452A Rev. E