

DENSELIGHT 6 Changi North St. 2, S498831 SINGAPORE sales@denselight.com www.denselight.com

SPECIFICATION 1600 nm Superluminescent LED

DL-CS6055A

Product Code: DL-CS6055A Rev. G



A. PRODUCT DESCRIPTION

The DenseLight DL-CS6055A series is a broadband SLED that operates in a true inherent superluminescent mode. This superluminescent property generates broader band at higher drive currents in contrast to other conventional SLEDs which are ASE-based, where high drive tends to give narrower band. Its low coherence reduces Rayleigh backscattering noise. Coupled with high power and large spectral width, it offsets photoreceiver noise and improves spatial resolution (in OCT) and measurand sensitivity (in sensors). The SLED is available in 14-pin BTF package. It is compliance with the requirements of Bellcore Document GR-468-CORE.

Enabled by spread spectra bandgap engineering technology, future generations of DenseLight SLEDs promise higher chip powers (up to 50mW possible), and broader spectral bands (beyond 120nm). Higher levels of integration may feature integrated SLEDs with phase modulators, optical couplers and photodetectors into a complete optical sensor chipset.

For responsive prototyping enquiries please email: sales@denselight.com

B. FEATURES

- Ex-fiber output power of >5mW
- Typical 3dB bandwidth of 55nm
- Typical spectral modulation of 0.15dB
- 14-pin BTF package
- Single mode fiber

C. APPLICATIONS

- Fiber Optic Gyroscope
- Optical Test Instrument
- Fiber Optic Sensors
- Fiber Optic Communications
- Optical Coherence Tomography
- Biomedical Imaging Device
- Clinical Healing Equipment



D. ABSOLUTE MAXIMUM RATINGS

Parameter	Symbol	Condition	Min	Max	Unit
Reverse voltage	V _R	-	-	2	V
Forward current	I_{F}	-	-	275	mA
Forward voltage	V _F	I _{op}	-	2.5	V
Case temperature	T _c	I_{op}	-40	70	°C
SLED temperature ¹	T _{SLED}	I _{op}	0	70	°C
Thermoelectric cooler voltage	V _{TEC}	-	-	3.0	V
Thermoelectric cooler current	I _{TEC}	-	-	1.8	A
Storage temperature	T_{stg}	Unbiased	-40	85	°C
Storage humidity	-	-	5	85	%RH
Electro static discharge (ESD)	V _{ESD}	Human body model	-	500	V
Lead soldering temperature	Stemp	-	-	260	°C
Lead soldering time	Stime	-	-	10	sec

E. SPECIFICATIONS (T_{SLED} = 25 °C)

Parameter	Symbol	Condition	Min	Тур	Max	Unit
Operating current	Iop	-	-	200	225	mA
Forward voltage	$V_{\rm F}$	I _{op}	-	-	2	V
Power in SMF	Po	I _{op}	5	-	-	mW
Central wavelength	λ	I _{op}	1580	1600	1620	nm
Bandwidth	B _{FWHM}	I _{op}	50	55	-	nm
Spectrum modulation	R	Po	-	0.15	0.3	dB
Thermistor resistance	R _{therm}	T = 25 °C	9.5	10	10.5	kΩ
Thermoelectric cooler voltage	V _{TEC}	Iop	-	-	2.5	V
Thermoelectric cooler current	I _{TEC}	I _{op}	-	-	1.1	A

 $^{1\} T_{SLED}$ is monitored by internal thermistor with external pin out.

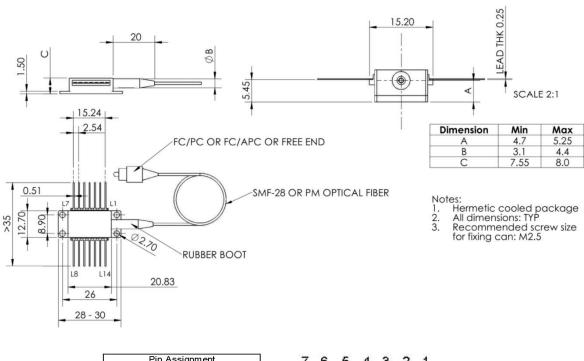
Product Code: DL-CS6055A Rev. G



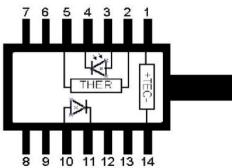
F. PACKAGE

BTF package

Part	Description
Package type	BTF
Fiber:	SMF-28
MFD	10μm
Cladding diameter	125μm
Coating diameter	245μm
Jacket	900μm loose tube
Fiber pigtail length	1m
Fiber bending radius	>40mm
Connector	FC/APC
Dimensions	See figure



	Pin Assignment
1	TEC +
2	THERMISTOR
3	PD ANODE (-)
4	PD CATHODE (+)
5	THERMISTOR
6	=
7	=
8	-
9	<u> </u>
10	SLED ANODE +
11	SLED CATHODE -
12	2015 5000
13	CASE
14	TEC -

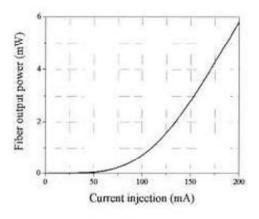


Product Code: DL-CS6055A Rev. G Internal Part #: SLM0058-01-000 Page 4 of 6

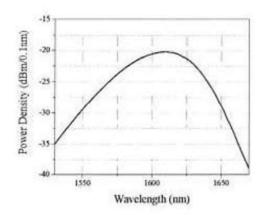


G. TYPICAL PERFORMANCE CHARACTERISTICS

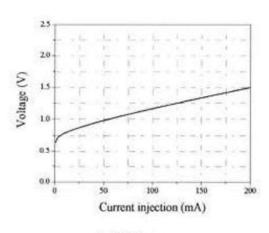
Operating condition: $T_{SLED}=25$ °C



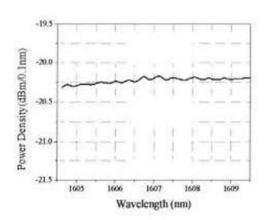
P-I Curve



Spontaneous Emission Spectrum



I-V Curve



Spectrum Modulation



H. DISCLAIMER FOR CUSTOMER SPECIFIC APPLICATIONS

Denselight product is not intended for use other than stated on the application note or as defined in the product specification. The performance of the product should always be tested in the actual application conditions. As our products are used in conditions beyond our control, we cannot assume any liability for damage caused through their use. Users of DenseLight products are solely responsible to thoroughly test and qualify their system and / or application for their intended application and have determined such at their sole discretion. DenseLight cannot assume any liability for the use of our products in conjunctions with other. Customer assumes the sole risk and liability of the product performance other than specified by the product specific data sheet or application notes without DenseLight's specific written consent.

Product Code: DL-CS6055A Rev. G